

Course Outcomes – Program Outcomes (COPO) Mapping and Attainment

Program Outcomes (PO): B.A. (Hons.) English

PO1: Students will master the art of persuasive speech and writing.

PO2: Students will master the art of listening, reading, and analysing.

PO3: Students will spend the bulk of their time in class in practical exercises of reading and writing.

PO4: Students will develop critical thinking skills.

PO5: They will be introduced to established principles of academic reading and writing.

Course Outcomes (CO): B.A. (Hons.) English

| Sem | Code | Course | CO | Statement |
|-----|----------|----------------|-----|---|
| I | 12031101 | Indian | CO1 | The paper introduces students to a rich and diverse literature from two classical languages of India, |
| | | Classical | | Sanskrit and Tamil. |
| | | Literature | CO2 | A key feature is the study of the poetics in the epics of both languages, including their literary traditions |
| | | | | and their representations of a pluralist society in terms of linguistic, religious, and generic diversity. |
| | | | CO3 | A key feature is the study of the poetics in the epics of both languages, including their literary traditions |
| | | | | and their representations of a pluralist society in terms of linguistic, religious, and generic diversity. |
| | | | CO4 | Optional papers on Indian literature in subsequent semesters will reinforce the centrality of this paper |
| | | | | in providing an understanding of key concepts related to the form and content of Indian literatures. |
| II | 12031201 | Indian Writing | CO1 | Over the past two centuries and especially after the 1980s Indian writing in English has emerged as a |
| | | in English | | major contribution to Indian—and global—literary production. |
| | | | CO2 | A close analysis of some of the major works of Indian writing in English is crucial in any exploration |
| | | | | of modern Indian subjectivities histories and politics. |
| | | | CO3 | It introduces students to Indian English Literature and its major movements and figures through the |
| | | | | selected literary texts across genres. |

| | 1 | 1 | 004 | | | | |
|-----|----------|--------------|-----|--|--|--|--|
| | | | CO4 | It enables the students to place these texts within the discourse of post-coloniality and understand | | | |
| | | | | Indian literary productions in English in relation to the hegemonic processes of colonialism, neo- | | | |
| | | | ~~~ | colonialism, nationalism and globalization. | | | |
| 1 | | | CO5 | It allows the students to situate this corpus within its various historical and ideological contexts and | | | |
| | | | | approach the study of Indian writing in English from the perspectives of multiple Indian subjectivities. | | | |
| III | 12031301 | American | CO1 | The course aims to acquaint students with the wide and varied literatures of America: literature written | | | |
| | | Literature | | by writers of European, particularly English, descent reflecting the complex nature of the society that | | | |
| | | | | emerged after the whites settled in America in the 17th century. | | | |
| | | | CO2 | It includes Utopian narrative transcendentalism and the pre- and post- Civil War literature of the 19th | | | |
| | | | | century introduce students to the African American experience both ante-bellum and post-bellum | | | |
| | | | | reflected in the diversity of literary texts. | | | |
| | | | CO3 | It exposes students to the works of contemporary black woman writers familiarize students with native | | | |
| | | | | American literature which voices the angst of a people who were almost entirely wiped out by forced | | | |
| | | | | European settlements. | | | |
| | | | CO4 | It also includes modern and contemporary American literature of the 20th century. | | | |
| IV | 12031401 | British | CO1 | The course shows, through a critical examination of Johnson and Gray's poems a continued association | | | |
| | | Literature: | | with classical poetry, the continuities and contrasts from the age of satire to age of sensibility. | | | |
| | | 18th Century | CO2 | Study of Fielding's Joseph Andrews providing a brilliant example of the amalgamation of previous | | | |
| | | | | genres which made the new genre of the novel, and to look at his indebtedness to Richardson despite | | | |
| | | | | the overt satire on Pamela. | | | |
| | | | CO3 | Examine the eighteenth century as a great period for non-fictional forms of writing, drawing attention | | | |
| | | | | to the ways in which the periodical essay, for instance, sought to be like philosophy, just as Locke's | | | |
| | | | | treatise sought to be like a popular essay, thus pointing out the play with genre in these texts. | | | |
| | | | CO4 | Encourage an extended discussion on the meanings of disability in the early modern period through | | | |
| | | | | the Enlightenment, through William Hay's piece on deformity, a response to Bacon. | | | |
| V | 12031501 | Women's | CO1 | help students understand the social construction of woman by patriarchy; | | | |
| | | Writing | CO2 | examine feminism's concerns of equality with men; | | | |
| | | | CO3 | highlight the structural oppression of women; | | | |
| | | | CO4 | foreground resistance by women; | | | |
| | | | CO5 | discuss women's writing as an act of resistance and of grasping agency; | | | |
| | | | CO6 | facilitate an understanding of the body of woman and its lived experience | | | |
| | | | CO7 | help students engage with the heterogeneity of the oppression of women in different places, historically | | | |
| | | | | and socially. | | | |
| | | | | and socially. | | | |

| VI | 12031601 | Modern | CO1 | provide students with an overview of how modernity was introduced in the twentieth century through |
|----|----------|----------|-----|---|
| | | European | | drama; |
| | | Drama | CO2 | help students understand the dynamic relationship between actors and audience, and to observe the |
| | | | | transition from passive spectatorship to a more active and vital participatory process visible in newer |
| | | | | forms in the 1970s; |
| | | | CO3 | examine Ibsen's A Doll's House as it focuses on issues related to women in patriarchal institutions |
| | | | | such as marriage; |
| | | | CO4 | look at ideas of alienation in epic theatre, through a study of Brecht's The Good Person of Szechuan, |
| | | | | and to link those ideas to Brecht's prose works |
| | | | CO5 | examine Ionesco's play Rhinoceros in the light of his prose writings, Present Past, Past Present. |
| | | | CO6 | sensitise students about feminist interventions in the European theatrical tradition, through Rame's |
| | | | | 'Rape' and Fo's Can't Pay, Won't Pay. |

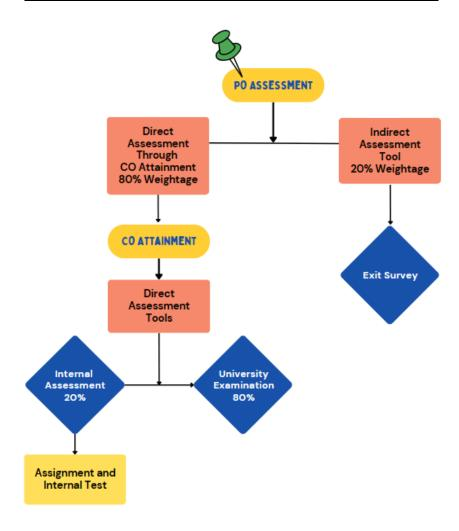
COPO Mapping: B.A. (Hons.) English

| Sem | PO | PO1 | PO2 | PO3 | PO4 | PO5 |
|-----|-----|-----|-----|-----|-----|-----|
| | co | | | | | |
| I | CO1 | X | | | | |
| | CO2 | X | | | | |
| | CO3 | | X | | | |
| | CO4 | | X | | | |
| II | CO1 | X | | | | |
| | CO2 | | X | | | |
| | CO3 | | X | | | |
| | CO4 | X | | | | |
| | CO5 | | X | | | |
| III | CO1 | X | | | | |
| | CO2 | Х | | X | | |
| | CO3 | | X | | | |
| | CO4 | Х | | X | | |
| IV | CO1 | | | | | |
| | CO2 | | | | X | X |
| | CO3 | | | X | | |
| | CO4 | X | | | X | |
| V | CO1 | | | Х | | |

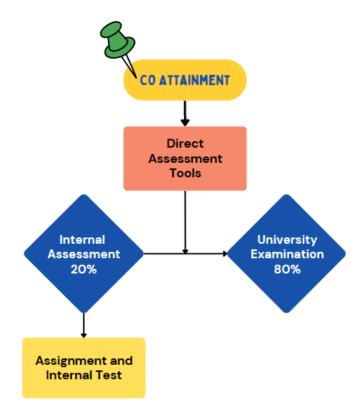
| | CO2 | X | | | |
|----|-----|---|---|---|---|
| | CO3 | | X | | |
| | CO4 | | | X | |
| | CO5 | | | X | |
| | CO6 | | | | X |
| | CO7 | | | X | |
| VI | CO1 | X | | | |
| | CO2 | | X | | |
| | CO3 | X | | | |
| | CO4 | | Х | X | |
| | CO5 | | | X | |
| | CO6 | | X | | X |

Attainment of COs and POs in B.A. (Hons.) English

Assessment Tools:



CO Attainment Tools:



Internal Assessment Score:

> The internal assessment score is determined as per the following rubrics:

| Range (% of attempts $\geq 60\%$) | Level of Attainment | | |
|------------------------------------|---------------------|--------|--|
| >=80 % | 3 | High | |
| >70 to <80 % | 2 | Medium | |
| 60-70 % | 1 | Low | |

University Examination Score:

The University examination score is determined as per the following rubrics:

| Range (% of attempts >= 60%) | Level of Attainment | | |
|------------------------------|---------------------|--------|--|
| >=80 % | 3 | High | |
| >70 to <80 % | 2 | Medium | |
| 60-70 % | 1 | Low | |

Overall CO Attainment

➤ The overall CO attainment is calculated on a scale of 3 by considering 80 % of the level of attainment from University examination and 20% of the level of attainment from Internal assessment.

Program: B.A. (Hons.) English Course Name: Indian Classical Literature Course Code: 12031101 Semester I

| Roll No. | Name | Internal Assessment | University | University Exam. |
|-------------|--------------------|---------------------|-----------------------|-----------------------------|
| | | Out of 25 | Exam. Out of Scale 10 | (Percentage = scale 10*9.5) |
| 19026511001 | VAISHNAVI NARANG | 23 | 7 | 66.5 |
| 19026511002 | JOEL JOSEPH | 17 | 7 | 66.5 |
| 19026511003 | BHUMIKA JUNEJA | 12 | 7 | 66.5 |
| 19026511004 | AMEYA SIBY | 18 | 7 | 66.5 |
| 19026511005 | ASWIN RAM | 9 | 6 | 57 |
| 19026511006 | JESWIN SABU | 17 | 7 | 66.5 |
| 19026511007 | SARTHAK DOGRA | 16 | 7 | 66.5 |
| 19026511008 | NORAH MARIA JOJI | 15 | 7 | 66.5 |
| 19026511009 | ABHIMANYA MOHAN | 14 | 7 | 66.5 |
| 19026511010 | M GOUTHAM | 21 | 7 | 66.5 |
| 19026511011 | GOPAL RAUL | 12 | 5 | 47.5 |
| 19026511012 | SOMYA | 11 | 7 | 66.5 |
| 19026511013 | ANAINA REVATHI R.K | 14 | 7 | 66.5 |
| 19026511014 | MANSI MEENA | 22 | 7 | 66.5 |
| 19026511015 | GIRISH KUMAR | 18 | 7 | 66.5 |
| 19026511016 | ABHINAND S AMPADI | 17 | 7 | 66.5 |
| 19026511017 | ARNAV SEN | 8 | 6 | 57 |
| 19026511018 | AARTI | 15 | 7 | 66.5 |
| 19026511019 | AISWARYA P.RAJ | 17 | 7 | 66.5 |

| 19026511020 | NANDINI KASHYAP | 14 | 7 | 66.5 |
|-------------|--------------------|----|---|------|
| 19026511021 | RAHIL. S . NAIR | 18 | 7 | 66.5 |
| 19026511022 | VATSALA JHA | 14 | 7 | 66.5 |
| 19026511023 | AKANSHA TEWARI | 20 | 7 | 66.5 |
| 19026511024 | SIDDHI M.S | 13 | 7 | 66.5 |
| 19026511025 | VAGISH KUMAR | 16 | 7 | 66.5 |
| 19026511026 | ABHINAV RAI | 20 | 7 | 66.5 |
| 19026511027 | AYSHA THAMANNA K | 12 | 7 | 66.5 |
| 19026511028 | VINEET KUMAR SINGH | 18 | 7 | 66.5 |
| 19026511029 | HANAN HASSAN E | 6 | 6 | 57 |
| 19026511030 | AGNEL TOM KIDANGEN | 17 | 7 | 66.5 |
| | MOHAMMED IBRAHIM | | 6 | |
| 19026511031 | P.N | 8 | 0 | 57 |
| 19026511032 | SHRUTI KATARIA | 6 | 6 | 57 |
| 19026511033 | MAHENDRA KUMAR | 17 | 7 | 66.5 |
| 19026511034 | MUSKAN MITTAL | 9 | 6 | 57 |
| 19026511035 | DEVANSHI GUPTA | 20 | 7 | 66.5 |
| 19026511036 | MOHAMED ZENHAL | 18 | 7 | 66.5 |
| 19026511037 | GOPIKRISHNAN V | 20 | 7 | 66.5 |
| 19026511038 | NIHAL. A | 4 | 6 | 57 |
| 19026511039 | KOMAL KUMARI GOND | 16 | 7 | 66.5 |
| 19026511040 | TREYA SINGH | 6 | 6 | 57 |
| 19026511041 | TANUPRIYA BURFAL | 14 | 7 | 66.5 |
| 19026511042 | SURAJ SHARMA | 11 | 7 | 66.5 |
| 19026511043 | KANCHAN SHARMA | 15 | 7 | 66.5 |
| 19026511044 | DEVAPRIYA TT | 11 | 7 | 66.5 |
| 19026511045 | PALAK SAHU | 7 | 6 | 57 |
| 19026511046 | ZIYA | 14 | 7 | 66.5 |
| 19026511047 | VANSHIKA SAIN | 18 | 7 | 66.5 |
| 19026511048 | ARSH BENIWAL | 4 | 6 | 57 |

| 19026511049 | SEEMA | 16 | 7 | 66.5 |
|-------------|--------------------|----|---|------|
| 19026511050 | SHALINI | 9 | 7 | 66.5 |
| 19026511051 | AMAN SINGH BAMHRAH | 10 | 7 | 66.5 |
| 19026511052 | SHUBHAM JAIN | 6 | 6 | 57 |
| 19026511053 | VAISHALI | 12 | 7 | 66.5 |
| 19026511054 | KARISHMA RAWAT | 16 | 7 | 66.5 |
| 19026511055 | VIREN PRATAP SINGH | 7 | 7 | 66.5 |
| 19026511056 | ARDRA S.J | 17 | 7 | 66.5 |
| 19026511057 | UTKARSH MAURYA | 18 | 7 | 66.5 |
| 19026511058 | KARTIK SHOUKEEN | 6 | 6 | 57 |

| Sem | Attempts | Internal Assessment | Level of | University Examination | Level of | *Overall |
|-----|------------------------|---------------------|------------|------------------------|------------|---------------|
| | | | Attainment | | Attainment | CO Attainment |
| | No: of attempts >= 60% | 29 | | 45 | | |
| I | Total Attempts | 58 | 0 | 58 | 2 | 1.6 |
| | % of attempts >= 60% | 50 | | 77.58 | | |

^{*}Overall Attainment = (20% of Internal Assessment Attainment + 80% of University Examination Attainment)

| Sem I | PO1 | PO2 | PO3 | PO4 | PO5 |
|-------|-----|-----|-----|-----|-----|
| CO1 | 1.6 | | | | |
| CO2 | 1.6 | | | | |
| CO3 | | 1.6 | | | |
| CO4 | | 1.6 | | | |

| % of attempts >= 60% | Level of Attainment | | |
|----------------------|---------------------|--------|--|
| >=80 % | 3 | High | |
| >70 to <80 % | 2 | Medium | |
| 60-70 % | 1 | Low | |

Program: B.A. (Hons.) English Course Name: Indian Writing in English Course Code: 12031201 Semester II

| Roll No. | Name | Internal Assessment Out of 25 | University Exam. | University Exam. (Percentage = scale 10*9.5) |
|-------------|--------------------|----------------------------------|---------------------|---|
| | | | Out of Scale 10 | |
| 19026511001 | VAISHNAVI NARANG | 21 8 | | 76 |
| 19026511002 | JOEL JOSEPH | 20 | 8 | 76 |
| 19026511003 | BHUMIKA JUNEJA | 17 | 7 | 66.5 |
| 19026511004 | AMEYA SIBY | 18 | 7 | 66.5 |
| 19026511005 | ASWIN RAM | 5 | 4 | 38 |
| 19026511006 | JESWIN SABU | 21 | 8 | 76 |
| 19026511007 | SARTHAK DOGRA | 18 | 7 | 66.5 |
| 19026511008 | NORAH MARIA JOJI | 19 | 7 | 66.5 |
| 19026511009 | ABHIMANYA MOHAN | 17 | 7 | 66.5 |
| 19026511010 | M GOUTHAM | 21 | 8 | 76 |
| 19026511011 | GOPAL RAUL | 16 | 7 | 66.5 |
| 19026511012 | SOMYA | 18 | 7 | 66.5 |
| 19026511013 | ANAINA REVATHI R.K | 18 | 7 | 66.5 |
| 19026511014 | MANSI MEENA | 18 | 7 | 66.5 |
| 19026511015 | GIRISH KUMAR | 15 | 7 | 66.5 |
| 19026511016 | ABHINAND S AMPADI | 17 | 7 | 66.5 |
| 19026511017 | ARNAV SEN | 5 | 4 | 38 |
| 19026511018 | AARTI | 14 | 6 | 57 |
| 19026511019 | AISWARYA P.RAJ | 20 | 8 | 76 |

| 19026511020 | NANDINI KASHYAP | 15 | 8 | 76 |
|-------------|--------------------|----|---|------|
| 19026511021 | RAHIL. S . NAIR | 21 | 8 | 76 |
| 19026511022 | VATSALA JHA | 21 | 8 | 76 |
| 19026511023 | AKANSHA TEWARI | 19 | 8 | 76 |
| 19026511024 | SIDDHI M.S | 16 | 7 | 66.5 |
| 19026511025 | VAGISH KUMAR | 22 | 8 | 76 |
| 19026511026 | ABHINAV RAI | 20 | 8 | 76 |
| 19026511027 | AYSHA THAMANNA K | 19 | 8 | 76 |
| 19026511028 | VINEET KUMAR SINGH | 22 | 8 | 76 |
| 19026511030 | AGNEL TOM KIDANGEN | 20 | 8 | 76 |
| | MOHAMMED IBRAHIM | | 8 | |
| 19026511031 | P.N | 20 | o | 76 |
| 19026511032 | SHRUTI KATARIA | 4 | 7 | 66.5 |
| 19026511033 | MAHENDRA KUMAR | 14 | 8 | 76 |
| 19026511034 | MUSKAN MITTAL | 17 | 8 | 76 |
| 19026511035 | DEVANSHI GUPTA | 21 | 8 | 76 |
| 19026511036 | MOHAMED ZENHAL | 20 | 8 | 76 |
| 19026511037 | GOPIKRISHNAN V | 22 | 8 | 76 |
| 19026511038 | NIHAL. A | 14 | 8 | 76 |
| 19026511039 | KOMAL KUMARI GOND | 16 | 8 | 76 |
| 19026511040 | TREYA SINHA | 18 | 8 | 76 |
| 19026511041 | TANUPRIYA BURFAL | 15 | 8 | 76 |
| 19026511042 | SURAJ SHARMA | 16 | 8 | 76 |
| 19026511043 | KANCHAN SHARMA | 18 | 8 | 76 |
| 19026511044 | DEVAPRIYA TT | 20 | 8 | 76 |
| 19026511045 | PALAK SAHU | 18 | 8 | 76 |
| 19026511046 | ZIYA | 15 | 8 | 76 |
| 19026511047 | VANSHIKA SAIN | 20 | 8 | 76 |
| 19026511048 | ARSH BENIWAL | 3 | 8 | 76 |
| 19026511049 | SEEMA | 16 | 8 | 76 |
| | | | | |

| 19026511050 | SHALINI | 18 | 8 | 76 |
|-------------|--------------------|----|---|------|
| 19026511051 | AMAN SINGH BAMHRAH | 18 | 8 | 76 |
| 19026511052 | SHUBHAM JAIN | 4 | 4 | 38 |
| 19026511053 | VAISHALI | 15 | 6 | 57 |
| 19026511054 | KARISHMA RAWAT | 17 | 6 | 57 |
| 19026511055 | VIREN PRATAP SINGH | 14 | 6 | 57 |
| 19026511056 | ARDRA S.J | 16 | 7 | 66.5 |
| 19026511057 | UTKARSH MAURYA | 19 | 8 | 76 |
| 19026511058 | KARTIK SHOUKEEN | 16 | 6 | 57 |

| Sem | Attempts | Internal Assessment | Level of | University Examination | Level of | *Overall |
|-----|------------------------|---------------------|------------|------------------------|------------|---------------|
| | | | Attainment | | Attainment | CO Attainment |
| | No: of attempts >= 60% | 48 | | 49 | | |
| II | Total Attempts | 57 | 3 | 57 | 3 | 3 |
| | % of attempts >= 60% | 84.21 | | 85.96 | | |

^{*}Overall Attainment = (20% of Internal Assessment Attainment + 80% of University Examination Attainment)

| Sem II | PO1 | PO2 | PO3 | PO4 | PO5 |
|--------|-----|-----|-----|-----|-----|
| CO1 | 3 | | | | |
| CO2 | | 3 | | | |
| CO3 | | 3 | | | |
| CO4 | 3 | | | | |
| | | 3 | | | |

| % of attempts >= 60% | Level of Attainment | |
|----------------------|---------------------|--------|
| >=80 % | 3 | High |
| >70 to <80 % | 2 | Medium |
| 60-70 % | 1 | Low |

Program: B.A. (Hons.) English Course Name: American Literature Course Code: 12031301 Semester III

| Roll No. | Name | Internal Assessment Out of 25 | University Exam. Out of Scale 10 | University Exam. (Percentage = scale 10*9.5) |
|-------------|--------------------|----------------------------------|----------------------------------|---|
| 19026511001 | VAISHNAVI NARANG | 23 | 10 | 95 |
| 19026511002 | JOEL JOSEPH | 20 | 7 | 66.5 |
| 19026511003 | BHUMIKA JUNEJA | 21 | 9 | 85.5 |
| 19026511004 | AMEYA SIBY | 21 | 8 | 76 |
| 19026511005 | ASWIN RAM | 21 | 8 | 76 |
| 19026511006 | JESWIN SABU | 24 | 6 | 57 |
| 19026511007 | SARTHAK DOGRA | 23 | 7 | 66.5 |
| 19026511008 | NORAH MARIA JOJI | 19 | 7 | 66.5 |
| 19026511009 | ABHIMANYA MOHAN | 20 | 8 | 76 |
| 19026511010 | M GOUTHAM | 23 | 8 | 76 |
| 19026511011 | GOPAL RAUL | 19 | 7 | 66.5 |
| 19026511012 | SOMYA | 21 | 7 | 66.5 |
| 19026511013 | ANAINA REVATHI R.K | 19 | 7 | 66.5 |
| 19026511014 | MANSI MEENA | 20 | 9 | 85.5 |
| 19026511015 | GIRISH KUMAR | 19 | 7 | 66.5 |
| 19026511016 | ABHINAND S AMPADI | 19 | 8 | 76 |
| 19026511017 | ARNAV SEN | 23 | 10 | 95 |
| 19026511018 | AARTI | 20 | 9 | 85.5 |
| 19026511019 | AISWARYA P.RAJ | 19 | 9 | 85.5 |

| 19026511021 | RAHIL. S . NAIR | 21 | 9 | 85.5 |
|-------------|-----------------------|-----|---|--------|
| 19026511021 | VATSALA JHA | 22 | 8 | 76 |
| 19026511023 | AKANSHA TEWARI | 20 | 9 | 85.5 |
| 19026511024 | SIDDHI M.S | 20 | 8 | 76 |
| | | | 8 | - |
| 19026511025 | VAGISH KUMAR | 21 | | 76 |
| 19026511026 | ABHINAV RAI | 24 | 9 | 85.5 |
| 19026511027 | AYSHA THAMANNA K | 21 | 9 | 85.5 |
| 40026544020 | VINEET KUMAR | 2.4 | 9 | 05.5 |
| 19026511028 | SINGH | 24 | | 85.5 |
| 19026511030 | AGNEL TOM KIDANGEN | 20 | 6 | 57 |
| 19020311030 | MOHAMMED | 20 | | 37 |
| 19026511031 | IBRAHIM P.N | 20 | 9 | 85.5 |
| 19026511032 | SHRUTI KATARIA | 12 | 7 | 66.5 |
| 19026511033 | MAHENDRA KUMAR | 20 | 6 | 57 |
| 19026511035 | DEVANSHI GUPTA | 24 | 9 | 85.5 |
| 19026511036 | MOHAMED ZENHAL | 23 | 8 | 76 |
| 19026511037 | GOPIKRISHNAN V | 20 | 7 | 66.5 |
| 19026511038 | NIHAL. A | 18 | 7 | 66.5 |
| | KOMAL KUMARI | | 7 | |
| 19026511039 | GOND | 18 | , | 66.5 |
| 19026511040 | TREYA SINHA | 20 | 7 | 66.5 |
| 19026511041 | TANUPRIYA BURFAL | 19 | 8 | 76 |
| 19026511042 | SURAJ SHARMA | 17 | 8 | 76 |
| 19026511043 | KANCHAN SHARMA | 21 | 8 | 76 |
| 19026511044 | DEVAPRIYA TT | 23 | 9 | 85.5 |
| 19026511045 | PALAK SAHU | 20 | 7 | 66.5 |
| 19026511046 | ZIYA | 18 | 8 | 76 |
| 19026511047 | VANSHIKA SAIN | 20 | 7 | 66.5 |
| 19026511049 | SEEMA | 21 | 6 | 57 |

| 19026511050 | SHALINI | 20 | 7 | 66.5 |
|-------------|--------------------|----|---|------|
| | AMAN SINGH | | 6 | |
| 19026511051 | BAMHRAH | 24 | 0 | 57 |
| 19026511052 | SHUBHAM JAIN | 20 | 9 | 85.5 |
| 19026511053 | VAISHALI | 17 | 8 | 76 |
| 19026511054 | KARISHMA RAWAT | 19 | 8 | 76 |
| 19026511055 | VIREN PRATAP SINGH | 15 | 6 | 57 |
| 19026511056 | ARDRA S.J | 20 | 8 | 76 |
| 19026511057 | UTKARSH MAURYA | 24 | 9 | 85.5 |
| 19026511058 | KARTIK SHOUKEEN | 12 | 7 | 66.5 |

| Sem | Attempts | Internal Assessment | Level of | University Examination | Level of | *Overall |
|-----|------------------------|---------------------|------------|------------------------|------------|---------------|
| | | | Attainment | | Attainment | CO Attainment |
| | No: of attempts >= 60% | 52 | | 48 | | |
| III | Total Attempts | 54 | 3 | 54 | 3 | 3 |
| | % of attempts >= 60% | 96.29 | | 88.88 | | |

^{*}Overall Attainment = (20% of Internal Assessment Attainment + 80% of University Examination Attainment)

| Sem III | PO1 | PO2 | PO3 | PO4 | PO5 |
|---------|-----|-----|-----|-----|-----|
| CO1 | 3 | | | | |
| CO2 | 3 | | 3 | | |
| CO3 | | 3 | | | |
| CO4 | 3 | | 3 | | |

| % of attempts >= 60% | Level of Attainment | | |
|----------------------|---------------------|--------|--|
| >=80 % | 3 | High | |
| >70 to <80 % | 2 | Medium | |
| 60-70 % | 1 | Low | |

Program: B.A. (Hons.) English Course Name: British Literature: 18th Century Course Code: 12031401 Semester IV

| Roll No. | Name | Internal Assessment Out of 25 | University Exam. Out of Scale 10 | University Exam. (Percentage = scale 10*9.5) |
|-------------|--------------------|----------------------------------|----------------------------------|---|
| 19026511001 | VAISHNAVI NARANG | 0 | 7 | 66.5 |
| 19026511002 | JOEL JOSEPH | 20 | 8 | 76 |
| 19026511003 | BHUMIKA JUNEJA | 15 | 7 | 66.5 |
| 19026511004 | AMEYA SIBY | 0 | 8 | 76 |
| 19026511005 | ASWIN RAM | 0 | 8 | 76 |
| 19026511006 | JESWIN SABU | 22 | 9 | 85.5 |
| 19026511007 | SARTHAK DOGRA | 21 | 8 | 76 |
| 19026511008 | NORAH MARIA JOJI | 17 | 8 | 76 |
| 19026511009 | ABHIMANYA MOHAN | 0 | 8 | 76 |
| 19026511010 | M GOUTHAM | 0 | 7 | 66.5 |
| 19026511011 | GOPAL RAUL | 0 | 7 | 66.5 |
| 19026511012 | SOMYA | 20 | 8 | 76 |
| 19026511013 | ANAINA REVATHI R.K | 0 | 7 | 66.5 |
| 19026511014 | MANSI MEENA | 0 | 9 | 85.5 |
| 19026511015 | GIRISH KUMAR | 10 | 7 | 66.5 |
| 19026511016 | ABHINAND S AMPADI | 19 | 8 | 76 |
| 19026511017 | ARNAV SEN | 22 | 9 | 85.5 |
| 19026511018 | AARTI | 0 | 9 | 85.5 |
| 19026511019 | AISWARYA P.RAJ | 0 | 8 | 76 |

| 19026511021 | RAHIL. S . NAIR | 18 | 9 | 85.5 | |
|-------------|------------------|----|-----|------|--|
| 19026511022 | VATSALA JHA | 18 | 8 | 76 | |
| 19026511023 | AKANSHA TEWARI | 20 | 9 | 85.5 | |
| 19026511024 | SIDDHI M.S | 13 | 8 | 76 | |
| 19026511025 | VAGISH KUMAR | 20 | 8 | 76 | |
| 19026511026 | ABHINAV RAI | 19 | 9 | 85.5 | |
| 19026511027 | AYSHA THAMANNA K | 0 | 9 | 85.5 | |
| | VINEET KUMAR | | 9 | | |
| 19026511028 | SINGH | 23 | , | 85.5 | |
| | AGNEL TOM | | 6 | | |
| 19026511030 | KIDANGEN | 0 | o o | 57 | |
| | MOHAMMED | | 9 | | |
| 19026511031 | IBRAHIM P.N | 22 | , | 85.5 | |
| 19026511032 | SHRUTI KATARIA | 10 | 7 | 66.5 | |
| 19026511033 | MAHENDRA KUMAR | 13 | 6 | 57 | |
| 19026511035 | DEVANSHI GUPTA | 21 | 9 | 85.5 | |
| 19026511036 | MOHAMED ZENHAL | 19 | 8 | 76 | |
| 19026511037 | GOPIKRISHNAN V | 21 | 7 | 66.5 | |
| 19026511038 | NIHAL. A | 0 | 7 | 66.5 | |
| | KOMAL KUMARI | | 7 | | |
| 19026511039 | GOND | 15 | / | 66.5 | |
| 19026511040 | TREYA SINHA | 0 | 7 | 66.5 | |
| 19026511041 | TANUPRIYA BURFAL | 15 | 8 | 76 | |
| 19026511042 | SURAJ SHARMA | 0 | 8 | 76 | |
| 19026511043 | KANCHAN SHARMA | 20 | 8 | 76 | |
| 19026511044 | DEVAPRIYA TT | 12 | 9 | 85.5 | |
| 19026511045 | PALAK SAHU | 0 | 7 | 66.5 | |
| 19026511046 | ZIYA | 0 | 8 | 76 | |
| 19026511047 | VANSHIKA SAIN | 20 | 7 | 66.5 | |
| 19026511049 | SEEMA | 19 | 8 | 76 | |
| | | | | | |

| 19026511050 | SHALINI | 14 | 7 | 66.5 |
|-------------|--------------------|----|---|------|
| | AMAN SINGH | | Q | |
| 19026511051 | BAMHRAH | 18 | 0 | 76 |
| 19026511052 | SHUBHAM JAIN | 11 | 6 | 57 |
| 19026511053 | VAISHALI | 0 | 8 | 76 |
| 19026511054 | KARISHMA RAWAT | 18 | 8 | 76 |
| 19026511055 | VIREN PRATAP SINGH | 0 | 7 | 66.5 |
| 19026511056 | ARDRA S.J | 20 | 9 | 85.5 |
| 19026511057 | UTKARSH MAURYA | 0 | 8 | 76 |
| 19026511058 | KARTIK SHOUKEEN | 0 | 6 | 57 |

| Sem | Attempts | Internal Assessment | Level of | University Examination | Level of | *Overall |
|-----|------------------------|---------------------|------------|------------------------|------------|---------------|
| | | | Attainment | | Attainment | CO Attainment |
| | No: of attempts >= 60% | 26 | | 50 | | |
| IV | Total Attempts | 54 | 0 | 54 | 3 | 2.4 |
| | % of attempts >= 60% | 48.14 | | 92.59 | | |

^{*}Overall Attainment = (20% of Internal Assessment Attainment + 80% of University Examination Attainment)

| Sem IV | PO1 | PO2 | PO3 | PO4 | PO5 |
|--------|-----|-----|-----|-----|-----|
| CO1 | | | | | |
| CO2 | | | | 2.4 | 2.4 |
| CO3 | | | 2.4 | | |
| CO4 | 2.4 | | | 2.4 | |

| % of attempts >= 60% | Level of Attainment | | |
|----------------------|---------------------|--------|--|
| >=80 % | 3 | High | |
| >70 to <80 % | 2 | Medium | |
| 60-70 % | 1 | Low | |

Program: B.A. (Hons.) English Course Name: Women's Writing Course Code: 12031501 Semester V

| Roll No. | Roll No. Name Internal Assessment Out of 25 | | University Exam. Out of Scale 10 | University Exam. (Percentage = scale 10*9.5) | |
|-------------|---|----|----------------------------------|---|--|
| 19026511001 | VAISHNAVI NARANG | 23 | 7 | 66.5 | |
| 19026511002 | JOEL JOSEPH | 17 | 8 | 76 | |
| 19026511003 | BHUMIKA JUNEJA | 12 | 7 | 66.5 | |
| 19026511004 | AMEYA SIBY | 18 | 7 | 66.5 | |
| 19026511005 | ASWIN RAM | 20 | 8 | 76 | |
| 19026511006 | JESWIN SABU | 17 | 9 | 85.5 | |
| 19026511007 | SARTHAK DOGRA | 16 | 7 | 66.5 | |
| 19026511008 | NORAH MARIA JOJI | 15 | 8 | 76 | |
| 19026511009 | ABHIMANYA MOHAN | 16 | 8 | 76 | |
| 19026511010 | M GOUTHAM | 21 | 7 | 66.5 | |
| 19026511011 | GOPAL RAUL | 12 | 7 | 66.5 | |
| 19026511012 | SOMYA | 11 | 8 | 76 | |
| 19026511013 | ANAINA REVATHI R.K | 14 | 7 | 66.5 | |

| 19026511014 | MANSI MEENA | 22 | 9 | 85.5 |
|-------------|-------------------------|----|---|------|
| 19026511015 | GIRISH KUMAR | 18 | 7 | 66.5 |
| 19026511016 | ABHINAND S AMPADI | 17 | 8 | 76 |
| 19026511017 | ARNAV SEN | 19 | 9 | 85.5 |
| 19026511018 | AARTI | 15 | 9 | 85.5 |
| 19026511019 | AISWARYA P.RAJ | 17 | 8 | 76 |
| 19026511021 | RAHIL. S . NAIR | 19 | 9 | 85.5 |
| 19026511022 | VATSALA JHA | 18 | 8 | 76 |
| 19026511023 | AKANSHA TEWARI | 15 | 9 | 85.5 |
| 19026511024 | SIDDHI M.S | 20 | 8 | 76 |
| 19026511025 | VAGISH KUMAR | 19 | 8 | 76 |
| 19026511026 | ABHINAV RAI | 16 | 9 | 85.5 |
| 19026511027 | AYSHA THAMANNA K | 20 | 9 | 85.5 |
| 19026511028 | VINEET KUMAR SINGH | 21 | 9 | 85.5 |
| 19026511030 | AGNEL TOM KIDANGEN | 18 | 6 | 57 |
| 19026511031 | MOHAMMED IBRAHIM P.N | 17 | 9 | 85.5 |
| 19026511032 | SHRUTI KATARIA | 9 | 7 | 66.5 |
| 19026511033 | MAHENDRA KUMAR | 20 | 6 | 57 |
| 19026511035 | DEVANSHI GUPTA | 18 | 9 | 85.5 |

| 19026511036 | MOHAMED ZENHAL | 20 | 8 | 76 |
|-------------|-----------------------|----|---|------|
| 19026511037 | GOPIKRISHNAN V | 7 | 7 | 66.5 |
| 19026511038 | NIHAL. A | 16 | 7 | 66.5 |
| 19026511039 | KOMAL KUMARI GOND | 15 | 7 | 66.5 |
| 19026511040 | TREYA SINHA | 17 | 7 | 66.5 |
| 19026511041 | TANUPRIYA BURFAL | 16 | 8 | 76 |
| 19026511042 | SURAJ SHARMA | 15 | 8 | 76 |
| 19026511043 | KANCHAN SHARMA | 15 | 8 | 76 |
| 19026511044 | DEVAPRIYA TT | 7 | 9 | 85.5 |
| 19026511045 | PALAK SAHU | 15 | 7 | 66.5 |
| 19026511046 | ZIYA | 18 | 8 | 76 |
| 19026511047 | VANSHIKA SAIN | 4 | 7 | 66.5 |
| 19026511049 | SEEMA | 16 | 8 | 76 |
| 19026511050 | SHALINI | 9 | 7 | 66.5 |
| 19026511051 | AMAN SINGH BAMHRAH | 10 | 8 | 76 |
| 19026511052 | SHUBHAM JAIN | 6 | 6 | 57 |
| 19026511053 | VAISHALI | 15 | 8 | 76 |
| 19026511054 | KARISHMA RAWAT | 16 | 7 | 66.5 |
| 19026511055 | VIREN PRATAP SINGH | 7 | 8 | 76 |

| 19026511056 | ARDRA S.J | 17 | 8 | 76 |
|-------------|-----------------|----|---|------|
| 19026511057 | UTKARSH MAURYA | 18 | 7 | 66.5 |
| 19026511058 | KARTIK SHOUKEEN | 6 | 7 | 66.5 |

| Sem | Attempts | Internal Assessment | Level of | University Examination | Level of | *Overall |
|-----|------------------------|---------------------|------------|------------------------|------------|---------------|
| | | | Attainment | | Attainment | CO Attainment |
| | No: of attempts >= 60% | 41 | | 54 | | |
| V | Total Attempts | 54 | 2 | 54 | 3 | 2.8 |
| | % of attempts >= 60% | 75.92 | | 100 | | |

^{*}Overall Attainment = (20% of Internal Assessment Attainment + 80% of University Examination Attainment)

| Sem V | PO1 | PO2 | PO3 | PO4 | PO5 |
|-------|-----|-----|-----|-----|-----|
| CO1 | | | 2.8 | | |
| CO2 | | 2.8 | | | |
| CO3 | | | 2.8 | | |
| CO4 | | | | 2.8 | |
| CO5 | | | | 2.8 | |
| CO6 | | | | | 2.8 |
| CO7 | | | | 2.8 | |

| % of attempts >= 60% | Level of Attainment | | |
|----------------------|---------------------|--------|--|
| >=80 % | 3 | High | |
| >70 to <80 % | 2 | Medium | |
| 60-70 % | 1 | Low | |

Program: B.A. (Hons.) English Course Name: Modern European Drama Course Code: 12031601 Semester VI

| Roll No. | Name | Internal Assessment Out of 25 | University Exam. Out of Scale 10 | University Exam. (Percentage = scale 10*9.5) |
|-------------|--------------------|----------------------------------|----------------------------------|---|
| 19026511001 | VAISHNAVI NARANG | 21 | 9 | 85.5 |
| 19026511002 | JOEL JOSEPH | 18 | 7 | 66.5 |
| 19026511003 | BHUMIKA JUNEJA | 15 | 8 | 76 |
| 19026511004 | AMEYA SIBY | 17 | 8 | 76 |
| 19026511005 | ASWIN RAM | 16 | 8 | 76 |
| 19026511006 | JESWIN SABU | 17 | 9 | 85.5 |
| 19026511007 | SARTHAK DOGRA | 16 | 7 | 66.5 |
| 19026511008 | NORAH MARIA JOJI | 15 | 8 | 76 |
| 19026511009 | ABHIMANYA MOHAN | 16 | 8 | 76 |
| 19026511010 | M GOUTHAM | 21 | 7 | 66.5 |
| 19026511011 | GOPAL RAUL | 16 | 7 | 66.5 |
| 19026511012 | SOMYA | 17 | 8 | 76 |
| 19026511013 | ANAINA REVATHI R.K | 14 | 7 | 66.5 |

| 19026511014 | MANSI MEENA | 22 | 9 | 85.5 |
|-------------|-------------------------|----|---|------|
| 19026511015 | GIRISH KUMAR | 18 | 7 | 66.5 |
| 19026511016 | ABHINAND S AMPADI | 17 | 8 | 76 |
| 19026511017 | ARNAV SEN | 19 | 9 | 85.5 |
| 19026511018 | AARTI | 15 | 9 | 85.5 |
| 19026511019 | AISWARYA P.RAJ | 17 | 8 | 76 |
| 19026511021 | RAHIL. S . NAIR | 19 | 9 | 85.5 |
| 19026511022 | VATSALA JHA | 18 | 8 | 76 |
| 19026511023 | AKANSHA TEWARI | 15 | 9 | 85.5 |
| 19026511024 | SIDDHI M.S | 20 | 8 | 76 |
| 19026511025 | VAGISH KUMAR | 19 | 8 | 76 |
| 19026511026 | ABHINAV RAI | 16 | 9 | 85.5 |
| 19026511027 | AYSHA THAMANNA K | 20 | 6 | 57 |
| 19026511028 | VINEET KUMAR SINGH | 21 | 6 | 57 |
| 19026511030 | AGNEL TOM KIDANGEN | 18 | 5 | 47.5 |
| 19026511031 | MOHAMMED IBRAHIM P.N | 17 | 6 | 57 |
| 19026511032 | SHRUTI KATARIA | 9 | 6 | 57 |
| 19026511033 | MAHENDRA KUMAR | 20 | 6 | 57 |
| 19026511035 | DEVANSHI GUPTA | 18 | 6 | 57 |

| 19026511036 | MOHAMED ZENHAL | 20 | 6 | 57 |
|-------------|-----------------------|----|---|------|
| 19026511037 | GOPIKRISHNAN V | 7 | 5 | 47.5 |
| 19026511038 | NIHAL. A | 16 | 5 | 47.5 |
| 19026511039 | KOMAL KUMARI GOND | 15 | 5 | 47.5 |
| 19026511040 | TREYA SINHA | 17 | 5 | 47.5 |
| 19026511041 | TANUPRIYA BURFAL | 16 | 6 | 57 |
| 19026511042 | SURAJ SHARMA | 15 | 5 | 47.5 |
| 19026511043 | KANCHAN SHARMA | 15 | 6 | 57 |
| 19026511044 | DEVAPRIYA TT | 7 | 5 | 47.5 |
| 19026511045 | PALAK SAHU | 15 | 6 | 57 |
| 19026511046 | ZIYA | 18 | 6 | 57 |
| 19026511047 | VANSHIKA SAIN | 4 | 6 | 57 |
| 19026511049 | SEEMA | 16 | 6 | 57 |
| 19026511050 | SHALINI | 9 | 5 | 47.5 |
| 19026511051 | AMAN SINGH BAMHRAH | 10 | 5 | 47.5 |
| 19026511052 | SHUBHAM JAIN | 6 | 4 | 38 |
| 19026511053 | VAISHALI | 15 | 5 | 47.5 |
| 19026511054 | KARISHMA RAWAT | 16 | 6 | 57 |
| 19026511055 | VIREN PRATAP SINGH | 14 | 5 | 47.5 |

| 19026511056 | ARDRA S.J | 17 | 6 | 57 |
|-------------|-----------------|----|---|------|
| 19026511057 | UTKARSH MAURYA | 16 | 5 | 47.5 |
| 19026511058 | KARTIK SHOUKEEN | 9 | 5 | 47.5 |

| Sem | Attempts | Internal Assessment | Level of | University Examination | Level of | *Overall |
|-----|------------------------|---------------------|------------|------------------------|------------|---------------|
| | | | Attainment | | Attainment | CO Attainment |
| | No: of attempts >= 60% | 44 | | 25 | | |
| VI | Total Attempts | 54 | 3 | 54 | 0 | 2.4 |
| | % of attempts >= 60% | 81.48 | | 46.29 | | |

^{*}Overall Attainment = (20% of Internal Assessment Attainment + 80% of University Examination Attainment)

| Sem VI | PO1 | PO2 | PO3 | PO4 | PO5 |
|--------|-----|-----|-----|-----|-----|
| CO1 | | 2.4 | | | |
| CO2 | | | 2.4 | | |
| CO3 | | 2.4 | | | |
| CO4 | | | 2.4 | 2.4 | |
| CO5 | | | | 2.4 | |
| CO6 | | | 2.4 | | 2.4 |

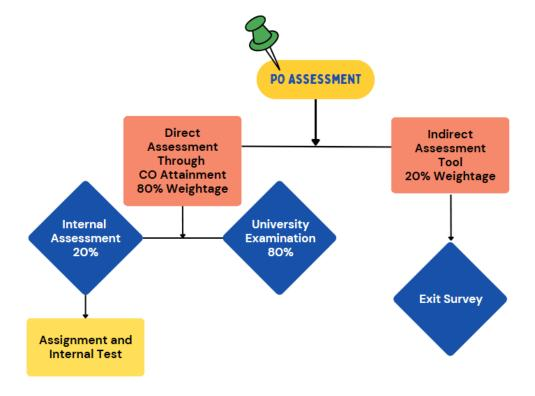
| % of attempts >= 60% | Level of Attainment | |
|----------------------|---------------------|--------|
| >=80 % | 3 | High |
| >70 to <80 % | 2 | Medium |
| 60-70 % | 1 | Low |

Program level CO-PO matrix of one course from each semester:

| Sem | Code | POs | PO1 | PO2 | PO3 | PO4 | PO5 |
|-----|----------|-------------------------------------|------|------|------|------|------|
| I | 12031101 | Indian Classical Literature | 1.6 | 1.6 | | | |
| II | 12031201 | Indian Writing in English | 3 | 3 | | | |
| III | 12031301 | American Literature | 3 | 3 | 3 | | |
| IV | 12031401 | British Literature: 18th Century | 2.4 | | 2.4 | 2.4 | 2.4 |
| V | 12031501 | Women's Writing | | 2.8 | 2.8 | 2.8 | 2.8 |
| VI | 12031601 | Modern European Drama | | 2.4 | 2.4 | 2.4 | 2.4 |
| | (| Overall | 2.50 | 2.56 | 2.65 | 2.53 | 2.53 |

| % of attempts >= 60% | Level of Attainment | | |
|----------------------|---------------------|--------|--|
| >=80 % | 3 | High | |
| >70 to <80 % | 2 | Medium | |
| 60-70 % | 1 | Low | |

PO Assessment Tools:



| | Assessment Methods | Weightage 1 | Weightage 2 | Remarks |
|------------------------|------------------------|-------------|-------------|--------------------------|
| DIDECT | University Examination | 80% | | Assessment through |
| DIRECT ASSESSMENT | Assignments | 20% | 80% | Cos attainment |
| | Internal Examination | | | |
| INDIRECT ASSESSMENT | Exit Survey | 100% | 20% | Direct evaluation to POs |

Indirect PO Assessment (Through Exit Survey)

| | Question | Score | | | | | | No: of | T . 133 |
|--------|--|---------------|------------------|----------|-------------|-------------|-----|-----------------------------------|--------------------------|
| S. No. | | Excellent (5) | Very Good (4) | Good (3) | Fair (2) | Poor (1) | POs | Attempts >=60% of Excellent Score | Total No. of Attempts |
| 1 | Syllabus is need based and suitable to the course. | 15 | 25 | 12 | 2 | - | PO1 | 52 | 54 |
| 2 | The curriculum provides options for continuous assessment through quiz and exams | 7 | 18 | 25 | 4 | - | PO5 | 50 | 54 |
| 3 | Curriculum developed and implementation have relevance to the local and national care needs | 4 | 14 | 30 | 6 | - | PO4 | 48 | 54 |
| 4 | The curriculum contains sufficient elective papers | 3 | 20 | 28 | 3 | - | PO3 | 51 | 54 |
| 5 | The curriculum facilitates adequate self-learning. | 3 | 22 | 25 | 4 | - | PO1 | 50 | 54 |
| 6 | The curriculum provides the ability to express thoughts and ideas effectively in writing and orally. | 5 | 18 | 28 | 3 | 1 | PO2 | 51 | 54 |
| 7 | The curriculum provides experiential learning through student seminar, group discussion, projects, field visits. | 5 | 17 | 27 | 5 | - | PO4 | 49 | 54 |

Indirect PO Assessment (Attainment Through Survey)

| | PO1 | PO2 | PO3 | PO4 | PO5 |
|--|-------|-------|-------|-------|-------|
| No: of Attempts >=60% of Excellent Score | 102 | 51 | 51 | 97 | 50 |
| Total No. of Attempts | 108 | 54 | 54 | 108 | 54 |
| % of attempts >= 60% | 94.44 | 94.44 | 94.44 | 89.81 | 92.59 |
| Attainment | 3 | 3 | 3 | 3 | 3 |

PO Attainment Level:

| | PO1 | PO2 | PO3 | PO4 | PO5 |
|---------------------|------|------|------|------|------|
| *PO Attainment | 2.60 | 2.64 | 2.72 | 2.62 | 2.62 |
| Direct Attainment | 2.5 | 2.56 | 2.65 | 2.53 | 2.53 |
| Indirect Attainment | 3 | 3 | 3 | 3 | 3 |

^{*}PO Attainment = (80% of Direct Attainment + 20% of Indirect Attainment)

| % of attempts >= 60% | Level of Attainment | | | |
|----------------------|---------------------|--------|--|--|
| >=80 % | 3 | High | | |
| >70 to <80 % | 2 | Medium | | |
| 60-70 % | 1 | Low | | |